Features

- All-purpose surface-mount crystal
- Four pad land pattern compatible with common plastic molded designs

Applications

- Computers, modems and communications
- Clock applications
- Microprocessors



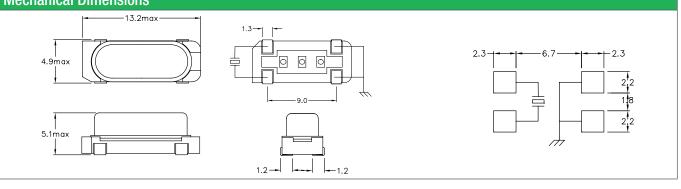
General Specifications							
Frequency Range		3.200 to 70.000MHz					
Mode of Oscillation	Fundamental	3.200 to 32.768MHz					
	Third Overtone	24.576 to 70.000MHz					
Frequency Tolerance at 25°C		± 10 to ± 30 ppm (± 30 ppm standard)					
Frequency Stability over Temp	erature Range	See Stability vs. Temperatur Table					
Storage Temperature		-55 to +125°C					
Aging per Year		±3ppm max.					
Load Capacitance CL		10 to 32pF and Series Resonance					
Shunt Capacitance Co		7.0pF					
Equivalent Series Resistance (ESR)	See ESR Table					
Drive Level		100µW typ. / 500µW max.					
Insulation Resistance (M Ω)		500 at 100Vdc ±15Vdc					

Equivalent Series Resistance (ESR)									
Frequenc	y Range - MHz	Ω max.	Mode of Operation						
3.200	to 3.500	300	Fundamental						
3.510	to 3.999	200							
4.000	to 5.999	120							
6.000	to 7.999	80							
8.000	to 9.999	60							
10.000	to 15.999	50							
16.000	to 32.768	40							
24.576	to 70.000	80	Fundamental - Third Overtone						

Frequency Stability vs. Temperature

Operating Temperature	±10ppm	±20ppm	±30ppm	±50ppm	±100ppm
-20 to +70°C	0	0	0	0	0
-40 to +85°C	-	0	0	•	0
				•	standard O available

Mechanical Dimensions



Part Numbering Guide

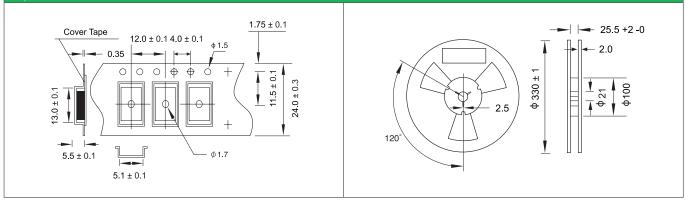
raitiv	unibering du	luc							
Qantek Code	Package	Nominal Frequency (in MHz)	Vibration Mode	Load Capacitance	Operating Temperature Range	Frequency Tolerance	Frequency Stability	Automotive Indicator	Packaging
Q = Qantek	C4 = HC-49/U-S SMD 4-Pad	7 digits including the decimal point (f.ie. 12.0000)	F = AT-Fund	S = Series 08 = 8pF 12 = 12pF 18 = 18pF 20 = 20pF etc.	A = -20 to +70°C B = -40 to +85°C	$1 = \pm 10$ ppm $2 = \pm 20$ ppm $3 = \pm 30$ ppm $5 = \pm 50$ ppm $0 = \pm 100$ ppm	$1 = \pm 10ppm 2 = \pm 20ppm 3 = \pm 30ppm 5 = \pm 50ppm 0 = \pm 100ppm $	not available	M = 250pcs Tape&Reel R = 1000pcs Tape&Reel
Example: Q	Example: QC412.0000F18B35R bold letters = recommended standard specificati							ded standard specification	



QANTEK Technology Corporation

Phone: +1 877-227-0440 (tollfree) Fax: +1 877-227-0440 (tollfree) www.qantek.com info@qantek.com

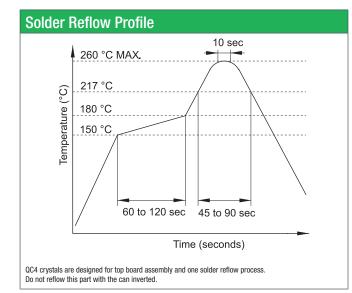
Tape and Reel Dimensions



Marking Code Guide

Contains frequency, Qantek manufacturing code, production code (month and year) and load capacitance.

Month (Codes			Yea	Year Codes					Load Capacitance Code in pF				
January	A	July	G	2018	8	2019	9	2020	0		рF	PN Code	pF	PN Code
February	В	August	Н	2021	1	2022	2	2023	3		12	А	20	F
March	С	September	1	2024	4	2025	5	2026	6		18	В	22	G
April	D	October	J						<u> </u>		8	С	30	Н
Мау	E	November	К								10	D	32	I
June	F	December	L								16	E	S	S



Environmental Specifications						
Mechanical Shock	MIL-STD-202, Method 213, C					
Vibration	MIL-STD-202, Method 201 & 204					
Thermal Cycle	MIL-STD, Method 1010, B					
Gross Leak	MIL-STD-202, Method 112					
Fine Leak	MIL-STD-202, Method 112					

All specifications are subject to change without notice.



QANTEK Technology Corporation Phone: +1 877-227-0440 (tollfree)

+1 877-227-0440 (tollfree) Fax:

www.gantek.com info@qantek.com