QC5A Series


3.2x5.0 4-Pad SMD Quartz Crystal Unit

Features

- Low in height, suitable for thin equipment
- Ceramic package and metal lid assures high reliability
- Tight tolerance and stability available

Applications

- High density applications
- · Modem, communication and test equipment
- PMCIA, wireless applications
- Automotive applications

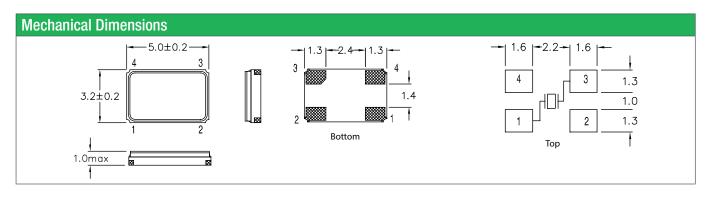




General Specifications					
Frequency Range		8.000 to 160.000MHz			
Mode of Oscillation Fundamental		8.000 to 52.000MHz			
	Third Overtone	40.000 to 160.000MHz			
Frequency Tolerance at 25°C		±10 to ±30ppm (±30ppm standard)			
Frequency Stability over Temperature Range		See Stability vs. Temperature Table			
Storage Temperature		-55 to +125°C			
Aging per Year		±3ppm max.			
Load Capacitance C _L		10 to 32pF and Series Resonance			
Shunt Capacitance C ₀		7.0pF max.			
Equivalent Series Resistance (ESR)		See ESR Table			
Drive Level		100μW max.			
Insulation Resistance (MΩ)		500 at 100Vdc ±15Vdc			

Equivalent Series Resistance (ESR)						
Frequency Range - MHz	Ω max.	Mode of Operation				
8.000 to 10.000	100	Fundamental				
10.001 to 12.000	80					
12.001 to 16.000	70					
16.001 to 20.000	50					
20.001 to 40.000	40					
40.001 to 60.000	30					
40.000 to 80.000	100	Third Overtone				
80.001 to 160.000	80					

Frequency Stability vs. Temperature					
Operating Temperature	±10ppm	±20ppm	±30ppm	±50ppm	±100ppm
-20 to +70°C	0	0	0	0	0
-40 to +85°C	0*	0	•	0	0
-40 to +105°C	-	-	-	0	0
-40 to +125°C	-	-	-	-	0
*Operating Temperature -30 to +80°C	*Operating Temperature -30 to +80°C • standard • availab				

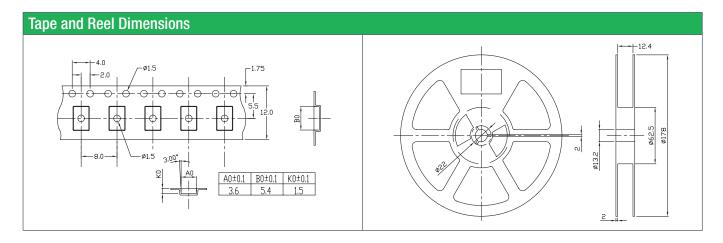


Part N	Part Numbering Guide								
Qantek Code	Package	Nominal Frequency (in MHz)	Vibration Mode	Load Capacitance	Operating Tempe- rature Range	Frequency Tolerance	Frequency Stability	Automotive Indicator	Packaging
Q = Qantek	C5A = 3.2x5.0 4-Pad SMD	7 digits including the decimal point (f.ie. 12.0000)	F = AT-Fund	S = Series 08 = 8pF 12 = 12pF 18 = 18pF 20 = 20pF etc.	A = -20 to +70°C B = -40 to +85°C C = -40 to +105°C D = -40 to +125°C	1 = ±10ppm 2 = ±20ppm 3 = ±30ppm 5 = ±50ppm 0 = ±100ppm	1 = ±10ppm 2 = ±20ppm 3 = ±30ppm 5 = ±50ppm 0 = ±100ppm	A = AEC-Q200	M = 250pcs Tape&Reel R = 1000pcs Tape&Reel
Example: QC5A12.0000F12B33R bold letters = recommended standard specification					ded standard specification				



QANTEK Technology Corporation

Phone: +1 877-227-0440 (tollfree) www.qantek.com Fax: +1 877-227-0440 (tollfree) info@qantek.com



Marking Code Guide

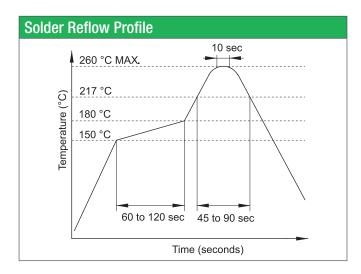
Contains frequency, Qantek manufacturing code, production code (month and year) and load capacitance.

Month Codes					
January	Α	July	G		
February	В	August	Н		
March	С	September	1		
April	D	October	J		
May	E	November	K		
June	F	December	L		

Year Codes							
2020	0	2021	1	2022	2		
2023	3	2024	4	2025	5		
2026	6	2027	7	2028	8		

Load Capacitance Code in pF						
pF	PN Code	pF	PN Code			
12	Α	20	F			
18	В	22	G			
8	С	30	Н			
10	D	32	I			
16	Е	S	S			

Example: First Line: 12.000 (Frequency) Second Line: QA4A (Qantek - January - 2024 - 12 pF)



Environmental Specifications			
Mechanical Shock	MIL-STD-202, Method 213, C		
Vibration	MIL-STD-202, Method 201 & 204		
Thermal Cycle	MIL-STD, Method 1010, B		
Gross Leak	MIL-STD-202, Method 112		
Fine Leak	MIL-STD-202, Method 112		

All specifications are subject to change without notice.

