## **QC7A Series**


5x7 4-Pad SMD Quartz Crystal Unit

#### **Features**

- Low in height, suitable for thin equipment
- Ceramic package and metal lid assures high reliability
- Tight tolerance and stability available

#### **Applications**

- High density applications
- · Modem, communication and test equipment
- PMCIA, wireless applications
- Automotive applications

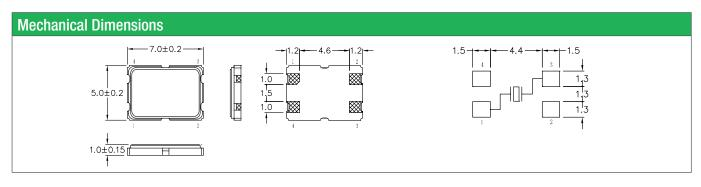




General Specifications				
Frequency Range		5.500 to 150.000MHz		
Mode of Oscillation Fundamental		6.000 to 48.000MHz		
	Third Overtone	40.000 to 150.000MHz		
Frequency Tolerance at 25°C		±10 to ±50ppm (±30ppm standard)		
Frequency Stability over Temperature Range		See Stability vs. Temperature Table		
Storage Temperature		-55 to +125°C		
Aging per Year		±3ppm max.		
Load Capacitance C <sub>L</sub>		10 to 32pF and Series Resonance		
Shunt Capacitance C <sub>0</sub>		7.0pF max.		
Equivalent Series Resistance (ESR)		See ESR Table		
Drive Level		100μW typ.		
Insulation Resistance (M $\Omega$ )		500 at 100Vdc ±15Vdc		

Equivalent Series Resistance (ESR)						
Frequency Range - MHz	$\Omega$ max.	Mode of Operation				
5.500 to 6.000	100	Fundamental				
6.001 to 8.000	80					
8.001 to 10.000	60					
10.001 to 16.000	50					
16.001 to 20.000	40					
20.001 to 60.000	30					
24.001 to 40.000	100	Third Overtone				
40.001 to 150.000	80					

Frequency Stability vs. Temperature					
Operating Temperature	±10ppm	±20ppm	±30ppm	±50ppm	±100ppm
-20 to +70°C	0	0	0	0	0
-40 to +85°C	0*	0	•	0	0
-40 to +105°C	-	-	-	0	0
-40 to +125°C	-	-	-	-	0
*Operating Temperature -30 to +80°C	*Operating Temperature -30 to +80°C • standard • availab				



Part N	Part Numbering Guide								
Qantek Code	Package	Nominal Frequency (in MHz)	Vibration Mode	Load Capacitance	Operating Temperature Range	Frequency Tolerance	Frequency Stability	Automotive Indicator	Packaging
Q = Qantek	C7A = 5x7 4-Pad SMD	7 digits including the decimal point (f.ie. 12.0000)	F = AT-Fund	S = Series 08 = 8pF 12 = 12pF 18 = 18pF 20 = 20pF etc.	A = -20 to +70°C B = -40 to +85°C C = -40 to +105°C D = -40 to +125°C	1 = ±10ppm 2 = ±20ppm 3 = ±30ppm 5 = ±50ppm 0 = ±100ppm	1 = ±10ppm 2 = ±20ppm 3 = ±30ppm 5 = ±50ppm 0 = ±100ppm	A = AEC-Q200	M = 250pcs Tape&Reel R = 1000pcs Tape&Reel
Example: QC7A12.0000F12B33R bold letters = recommended standard specification									



**QANTEK Technology Corporation** 

Phone: +1 877-227-0440 (tollfree) www.qantek.com Fax: +1 877-227-0440 (tollfree) info@qantek.com

# 

### **Marking Code Guide**

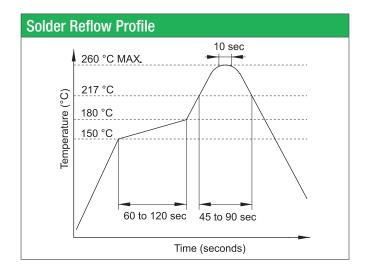
Contains frequency, Qantek manufacturing code, production code (month and year) and load capacitance.

Month Codes				
January	Α	July	G	
February	В	August	Н	
March	С	September	1	
April	D	October	J	
May	E	November	K	
June	F	December	L	

Year Codes						
2017	7	2018	8	2019	9	
2020	0	2021	1	2022	2	
2023	3	2024	4	2025	5	

Load Capacitance Code in pF					
pF	PN Code	pF	PN Code		
12	Α	20	F		
18	В	22	G		
8	С	30	Н		
10	D	32	I		
16	Е	S	S		

Example: First Line: 12.000 (Frequency) Second Line: QA8A (Qantek - January - 2018 - 12 pF)



<b>Environmental Specifications</b>			
Mechanical Shock	MIL-STD-202, Method 213, C		
Vibration	MIL-STD-202, Method 201 & 204		
Thermal Cycle	MIL-STD, Method 1010, B		
Gross Leak	MIL-STD-202, Method 112		
Fine Leak	MIL-STD-202, Method 112		

All specifications are subject to change without notice.



Phone: +1 877-227-0440 (tollfree) www Fax: +1 877-227-0440 (tollfree) info@